This guidebook is made available courteous of The United Ostomy Association of America

Diet and Nutrition Guide

INTRODUCTION 1
Overview of Common Ostomy Diversions 1
Bowel Diversions
Bladder Diversions 1
DIETARY GUIDELINES
Basic Food Groups Chart
Digestion
Absorption
Metabolism
Bowel Functions/Output
Vitamins and Minerals Absorption Chart
Super Nutrients Chart
GENERAL GUIDELINES
Ileostomy & Colostomy
Food Journal Chart
Continent Diversions (bowel surgery)
Important Tips for Continent Diversions
Urostomy
Urine pH Balance
FLUIDS AND ELECTROLYTES 10
Electrolyte Balance
Fluid and Electrolyte Problems 10
Preparing and Utilizing Electrolyte Drinks 11
Water
OSTOMATES FOOD REFERENCE CHART 12
MEDICATIONS
Ileostomy Absorption Concerns
Medication and the Ostomate Chart 14
FREQUENTLY ASKED QUESTIONS 15
RESOURCES
REGOORGES.

INTRODUCTION

This guide provides some basic information about the effects ostomy surgery has on digestion and food absorption. After healing is complete and the ostomy is functioning normally, most people with ostomies can return to a normal diet. If you have a special diet because of heart disease, diabetes or other health problems, you should ask your doctor about a diet that will work with both that problem and your ostomy. More detailed information about any special dietary and nutritional needs can be obtained through a registered dietitian (nutrition specialist) and your doctor.

Overview of Common Ostomy Diversions

The following is an overview of common ostomy diversions that will help you better understand their effect on the digestive system. Both fecal and urinary diversions interrupt the normal process of elimination and will have some influence on its function.

Bowel Diversions

Colostomy: A portion of the large intestine is removed or by-passed. The remaining portion of the functioning large intestine (colon) is brought through the abdominal wall, creating a stoma

lleostomy: The entire colon, rectum, and anus are removed or by-passed. The small intestine (ileum) is brought through the abdominal wall, creating a stoma.

Continent lleostomy (abdominal pouch): An internal reservoir with a nipple valve is constructed from a section of small intestine and the valve is brought through the abdominal wall to create a stoma for intubation to empty the reservoir/pouch.

Ileoanal Reservoir/Pelvic Pouch: A pelvic pouch/reservoir is constructed from small intestine, which is brought down and attached to the anus. Evacuation is through the anus.

Bladder Diversions

Urostomy: The bladder is removed or bypassed. A conduit is constructed from a segment of small intestine into which ureters are implanted and brought through the abdominal wall and an external stoma is created.

Continent Urinary Reservoir: The bladder is removed or bypassed. An internal reservoir is constructed from a segment of the small or large intestine into which the ureters are implanted and a stoma is created for intubation to empty the reservoir/pouch.

BASIC FOOD GROUPS CHART

Nutritional goals for individuals who have had ostomy or related surgeries require some adaptation of dietary information provided for the general public. Specifics of adaptation depend on the type of ostomy and its management. Ostomy nutritional guidelines provide a

Complex Carbohydrates	Vegetables	Fruits
complex carbonydrates	vegetables	Fluits
White bread, rolls, crackers, refined cereal(cream of wheat, cream of rice, oatmeal), white rice.	Soft cooked green beans, carrots, beets, squash and stewed tomatoes. You may need to begin with mashed,	Apples, bananas and canned fruit packed in water or juice. Unsweetened citrus juices.
6 11 conving por day	boiled or baked potatoes without the skin and other pureed vegetables.	2-4 servings per day
6-11 serving per day One serving equals =1 slice of bread, 1 cup ready-to-eat cereal. 1/2 cup cooked cereal, rice or pasta1/2 bun, bagel or	3-5 servings each day One serving equals =1/2 cup cooked, 1/4 cup juice	One serving equals =1 medium size fruit, 1/2 cup canned or cooked. 1/4 to 1/2 cup juice
English Muffin		Include foods that contain soluble fiber such as
During the first 6-8 weeks after surgery, limit foods containing insoluble fiber e.g., wheat, bran, corn & nuts. Then add these foods gradually to determine tolerance	Limit raw celery, mushrooms, green peppers, cabbage, peas, Chinese vegetables, foods with kernels, nuts, and seeds and soy. Remove skins and seeds from fruits and vegetables	applesauce and bananas. Limit coconut, pineapple and raisins. Eat small quantities and chew well. Avoid dried fruit.

Digestion

Digestion begins in the mouth when food is broken down by chewing and mixed with ptyalin, a digestive enzyme in saliva. In the stomach, food is mixed with gastric juices into a semi-liquid state. The stomach has two valves which help regulate emptying into the small intestine. The small intestine is approximately 21 feet long. Bile and pancreatic enzymes, along with small intestine enzymes, break food down so it can be absorbed and used for energy. The digestion process usually takes two to six hours to complete through the small intestine. The large intestine, or colon, is five to six feet in length and serves as a storage

DIETARY GUIDELINES

Base of knowledge for selection of a personalized dietary plan and sound nutritional advice for good eating habits. The American Dietetic Association recommends the following food categories and servings. Consider the following recommendations for a healthy diet for ostomates: area for the residues of digestion (wastes). Some water and sodium are absorbed from the stool in the colon. The stool may remain in the colon for 12 to 48 hours.

Milk, Yogurt, Cheese	Meats, Proteins	Fats, Oils, Sweets
Milk and milk products as tolerated. All cheeses without seeds.	Lean red meat, fish, poultry, dried beans, nuts and eggs.	Broth, bouillon, cream soups made with skim milk and lean meats. Sweets/ desserts such as angel food cake, vanilla wafers, graham crackers, non- fat frozen dessert and frozen
2-3 servings per day One serving equals =1 cup milk	3 servings or average of 10 oz. daily	yogurt.
or yogurt. 1 1/2 oz. natural Cheese, 2 oz. processed Cheese. Slowly add milk and milk products to your diet. If excessive gas or diarrhea occur, omit from diet for several days and reintroduce in small amounts.	One serving equals =2-3 oz. cooked meat (Count 1/2 cup beans, 1 egg, or 2 tsp. peanut butter as 1 oz. of meat.) Broil, boil, roast, grill, or cook by light frying (minimal fat is absorbed). Select or prepare meats in their natural juice instead of gravies or sauces.	Use Sparingly Choose low-fat snacks such as pretzels instead of potato chips. Use fat in moderation including that used in food preparation. <i>Note: If you have a fat intolerance,</i> <i>use at free items. Decrease usage of</i> <i>caffeine. It can increase acid content</i> <i>of your stomach and increase the</i> <i>transit time of yourgastro-intestinal</i> <i>tract</i>

Absorption

Following the mechanical (chewing) and chemical digestion, the nutrients from food are ready for absorption into the blood and lymphatic system via the small intestine. Almost all absorption occurs in the small intestine. For absorption to take place carbohydrates, fats and protein must be completely digested or broken down into simple forms. Vitamins, minerals and water are absorbed in their original form.

DIETARY GUIDELINES cont.

Your gastrointestinal tract is a highly organized, specialized, and segmented filter designed to absorb only those things that the cells in your body want or need, and allowing the residual (stool) to pass unabsorbed, essentially remaining outside of your body. See the Vitamins and Minerals Absorption chart. Many people with ostomies have no idea what portions of their bowel were removed and what remains. Get the operative reports from each surgery or ask your surgeon about the extent of the surgical procedure(s). Your nutritional needs will vary based on the bowel you have remaining, the health of the remaining bowel, your overall health and other conditions or diagnoses. All individuals with ostomies have lost a portion of their bowel and will need to compensate by optimizing their diet for the nutrients in question. Actual changes in your diet may appear minor, it could be that the only one who will notice is you. If minor adjustments do not seem to help, a registered nutrition support dietitian or certified nutrition support nurse with experience with malabsorptive disorders can assist with determining your personal needs.

Metabolism

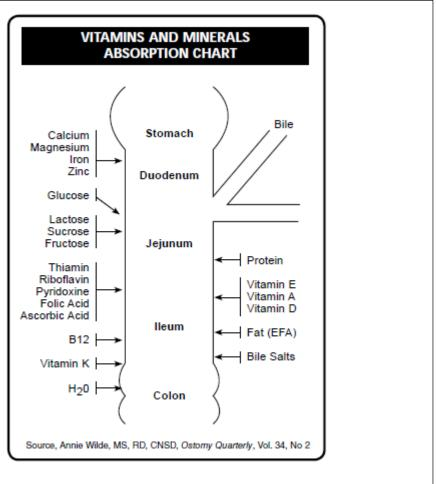
The utilization by the body of the absorbed nutrition is called metabolism. In a process called oxidation, the food is combined with oxygen and energy is released. Energy is measured in the form of calories.

Bowel Function/Output

Conventional lleostomy –the stool is liquid to semi-liquid and may contain particles of undigested food residue. The flow cannot be controlled and elimination occurs periodically.

Continent lleostomy – the stool is semiliquid to a toothpaste consistency, containing undigested food particles.

High-Volume Ostomy (Short Bowel Syndrome) – A condition where sections of the small intestine have been removed or by-passed due to disease, surgical complications or injury. The shortened length of the small intestine can create problems with digestion, absorption and ostomy management. Consult with your physician and/or ostomy nurse for prescribed medications to slow motility if diarrhea is a problem



SUPER NUTRIENTS CHART

Description	Health Effects	Food Sources
Vitamin C	Protects against	Green & red peppers, oranges,
(anti-oxidant)	some cancers and heart	grapefruit, broccoli strawberries
	disease.	other fruits and vegetables
Vitamin B6	Helps immune system	Potatoes, bananas, fish,
	& prevents heart disease	chicken, pork, beef and avocados
Potassium (mineral)	Helps lower blood pressure,	Beets, greens, beans,
	risk of stroke and helps	avocados, yogurt, fish and
	regulate fluid and salt balance.	bananas
Beta Carotene	Aids in bone growth and	Fruits, green and yellow
(anti-oxidant)	assists the immune system.	vegetables
Selenium (mineral)	May protect against prostate	Nuts, tuna, oysters, fish, poultry
	cancer.	wheat germ, brown rice,
		oatmeal and eggs
Zinc (mineral)	Helps wound healing and	Oysters, crab, beef, poultry,
	benefits the immune system.	pork, lamb, nuts, milk products
Calcium (mineral)	Builds strong bones and teeth.	Dairy products, sardines,
	Regulates heart beat and	collard greens, salmon,
	muscle contractions.	broccoli, beans, nuts and seeds
Magnesium (mineral)	Reduces risk of heart disease	Almonds, spinach, sunflower
	and strengthens bones.	seeds, fish, tofu, wheat bran,
		brown rice, avocados and
		beans
Folacin - vitamin B	needed for cell division and	Beans, spinach, oatmeal, corn,
	protein synthesis Reduces the	asparagus, avocado, peas,
	risk of birth defects and	broccoli and brussel sprouts
	protects from cancer and	
	heart disease.	

GENERAL GUIDELINES

Ileostomy & Colostomy (Bowel Surgery)

Individuals who have had ostomy surgery will want to eat a regular balanced diet that includes the necessary vitamins, minerals and calories needed for good health. Usually after surgery you start out with a low-fiber/low-residue diet. The reason is that surgery causes the bowel to swell. This swelling reduces in about six to eight weeks, then a regular diet can be resumed, adding specific foods one at

a time to judge their effects. This is where a food journal may be helpful. See Food Journal on page 7

However, for the first year of recovery from surgery (especially if you had a long history with your disease), you may need to take a multi-vitamin supplement. The vitamins could vary from a onea-day type to a higher dosage type (stress tab) to replenish the nutrients that were lost or needed to rebuild your nutritional state.

Eat a variety of foods based on the food groups. Each food group provides a combination of key nutrients for optimum bodily function. Follow individual preferences considering food requirements, tolerances and any restrictions. If you are unable to tolerate fruits, vegetables or meats, you may need to take a daily multi-vitamin supplement.

Add new foods gradually to your diet to determine its effect on your ostomy management. Add a new food every three days to have a more accurate check on tolerance points. Keeping a food journal is helpful.

Eat at regular intervals. Skipping meals increases the incidence of watery stools and flatus (gas). Avoid fasting and skipping meals. A few people benefit from eating six smaller meals. The total of the six feedings should equal three regular meals.

Balance dietary fiber. Fiber (roughage) includes all food substances that digestive enzymes cannot break down (indigestible food residue). Fiber adds bulk to the stool. Its purpose is aiding the transportation of stool along the intestinal tract for elimination.

Lactose intolerance is common. If you notice gas, abdominal bloating, and increase in liquid output or diarrhea ten minutes to several hours after the ingestion of a dairy product, eliminate it for several days. You may then add milk, one ounce at a time, to determine your tolerance point. You may also change to lactose free milk, soy milk (can cause gas), rice milk or taking lactase tablets for lactose digestion.

Include all the fats. Our bodies do need different types of fats (fatty acids). If you have a fat intolerance, you may need to take some supplements. Check with your doctor or a registered dietitian if your are unsure of your fat tolerance. If you do tolerate fats, try to eat a variety of fats, monounsaturated (olive oil, canola oil, peanut oil), polyunsaturated (corn oil, safflower oil, sunflower oil) and Omega 3 fats (fish oil, flaxseed oil/seeds and walnuts).

Keeping a food journal may be beneficial for some people. If you are having persistent gas, diarrhea or you just do not feel well, a journal may help you see patterns related to how or what you eat and when problems occur. Often you may need to consult a registered dietitian (RD) to review the journal with you. It is important to consult a registered dietitian who has an understanding of gastrointestinal diseases and ostomies. There are many different ways to keep a food journal. Below is a sample journal.

₹	
E	
ē	
8	
9	

feel well, a journal may help you see patterns related to how or what you eat and when problems occur. Often you may Keeping a food journal may be beneficial for some people. If you are having persistent gas, diarrhea or you just do not need to consult a registered dietitian (RD) to review the journal with you. It is important to consult a registered dietitian who has an understanding of gastrointestinal diseases and ostomiss. There are many different ways to keep a food journal. Below is a sample journal.

				<u> </u>	<u> </u>			 	<u> </u>	
Emotions										
Cravings										
Physical Symptoms										
Medications										
Food -Solid and Liquid										
Time										
Date										

GENERAL GUIDELINES Cont.

Continent Diversions (Bowel Surgery)

For several months after surgery, the pouch will adapt to its new status. During this time, stool consistency gradually thickens, capacity increases and the number of daily bowel movements will decrease. This is not a steady change. There will be ups and downs. Improvements should become reliable after one year.

Diet and medications help to improve pouch function. Immediately after surgery, eat to slow down the digestive process and allow the pouch to enlarge. This will decrease the number of bowel movements and help prevent peri-anal irritation (ileo-anal reservoir). Food tolerances vary from person to person, so what works for someone else may affect you differently. If you do not tolerate something now, try it again in a few months. Skipping meals does not stop output. Eat to slow it down.

Remember, when you eat is as important as what you eat, so try adjusting the time between meals, or see if your body responds better to a different meal time. Traditional meal patterns cause increased output later in the day. Sleep better by limiting foods and fluids in the evening. Be patient and keep experimenting to find the combinations that give you the results you want.

Note: Review all the information and food charts in this guide. The effects of your diet will generally be the same as indicated for traditional ileostomy and colostomy.

Important Tips for Continent Diversions:

- Eat regularly-don't skip meals. Empty bowels produce gas.
- When adding new foods to your diet, try a little bit with other foods.
- Small, frequent meals are best always chew thoroughly.
- Rice, potatoes or pasta once daily may reduce frequency and irritation.
- High potassium foods will help offset the effects of diarrhea.
- Limit foods containing simple sugars they aggravate diarrhea which include sweets, many desserts and high-sugar beverages such as juices and soda.
- Drink six to eight glasses of fluid each day but not with meals.

Anal Irritants

- Chinese/oriental vegetables
- Coconut
- Dried fruits (raisins, figs)
- Foods with seeds, nuts

Limit Simple Sugars

- Sugar
- Candy
- Pastries

- Raw fruits (oranges, apples)
- Raw vegetables (celery, corn, coleslaw)
- Spicy foods
- Honey
- Jam, jellies
- Sweetened drinks

Urostomy (Bladder Surgeries)

The urinary system is a simple network with complex functions. It plays a role in fluid balance, electrolyte balance, acid-base balance and excretion of waste. To maintain healthy kidney function, drink sufficient fluids to keep the urine diluted. If urine color is darker than usual, it is an indication of concentrated urine which requires an increase in fluid intake. Certain foods and drugs can discolor the urine or produce a strong odor.

Urine pH Balance

Urine pH is defined as the fluid's degree of acidity or alkalinity. When the food you eat is burned in the body, it yields a mineral residue called "ash." This ash can be either acidic or basic (alkaline) depending on whether the food that is "burned" contains mostly acidic or basic ions. Most fruits and vegetables actually give an alkalinized ash

Acidic Ash Foods	Alkaline Ash Foods	Neutral Foods
Most meats	Milk	Butter
	_	
Breads & cereals	Bananas	Coffee
Cheese	Beans	Cream
Corn	Beets	Honey
Crackers	Greens	Salad oils
Cranberries	Spinach	Syrups
Eggs	Most fruits	
Macaroni	(including citrus fruits)	
Nuts	Most végétales	
Pasta, Rice	Tapioca	
Prunes, Plums	Tea	
Fish		

Unless otherwise indicated, the urine should be maintained in an acid state. To maintain an acid urine state, increase your daily fluid intake to eight to ten (8 oz.) glasses of water. Drink cranberry juice in place of orange juice or other citrus juices which tend to make the urine more alkaline, take vitamin C daily (if okayed by physician) and try to eat an acid ash diet (see above listing).

Poultry

FLUIDS AND ELECTROLYTES

Electrolyte Balance

Electrolytes refer to the normal chemicals dissolved in body fluids needed to maintain body activity. If electrolytes are out of balance, a person may become weak or ill and may need to take medications by mouth or intravenously.

Electrolyte balance (especially potassium and sodium) is important. When the colon (large intestine) is removed, a greater risk for electrolyte imbalance can occur. Diarrhea, excessive perspiration and vomiting can increase this risk. A person with short bowel syndrome is at high risk. Their electrolytes should be monitored closely. Your diet should include fluids and foods rich in electrolytes. A general rule is to "salt foods to taste." Do not exclude sodium in the diet.

Fluid and Electrolyte Problems

Problem	Symptoms	Treatment
Dehydration	Increased thirst, dry mouth, ,dry skin, decreased urine output, fatigue, shortness of breath, headaches, dry eyes and abdominal cramping.	Increase fluids (any type, Gatorade/PowerAde high in potassium & sodium) Daily intake of fluids should be 8-10 (8 oz.) glasses
Sodium Depletion	Loss of appetite, drowsiness headaches, abdominal and leg cramping, feelings of faintness, particularly when standing, cold, sensation in arms and/or legs.	Increase intake of foods and beverages high in sodium, such as any regular soup, bouillon Gatorade/PowerAde.
Potassium Depletion	Fatigue, muscle weakness, gas, bloating, shortness of breath, decreased sensation in arms and legs.	Increase intake of foods high in potassium, such as orange juice, bananas, Gatorade/PowerAde.

Foods high in potassium: black-eyed peas, bananas, bouillon, chicken, fish, oranges, pinto beans, potatoes, raisins, tomato or vegetable soup, veal, watermelon and yogurt.

Foods high in sodium: broth, buttermilk, canned soups, canned vegetables, cheese, soy sauce, table salt, tomato juice and commercially prepared foods.

Preparing and Utilizing Electrolyte Drinks

Excessive fluid loss of more than one quart of liquid stool in 24 hours can cause dehydration and require medical attention. (Normal ileostomy pouch emptying is five to eight times daily.) Balance intake of fluids with the output from the stoma. Water is an excellent natural beverage; however, over-consumption of water can wash away electrolytes in the body. Drink a combination of water and electrolyte beverages. The glucose ingredients in electrolyte drinks aid in absorption of electrolytes.

Homemade Electrolyte Drink

Or Quick Fix

teaspoon salt
 teaspoon baking soda
 teaspoon white Karo syrup
 6-ounce can frozen orange juice
 Add water to make one quart, mix well

Orange juice – 4 ounces Water – 4 ounces Pinch of salt

Diluted Electrolyte Drinks (Brand Names)

(Improve taste, tolerance, lower calories, and decrease cost)
1/2 quart (500 cc) - commercial electrolyte drinks
1/2 quart (500 cc) - water
1 teaspoon salt substitute (potassium chloride)
Mix well

Brand Name Electrolyte Drinks - 8 oz. serving*

Brand/8 oz.*	Sodium	Chloride	Potassium	Glucose	Calories
Gatorade/PowerAde	5.2	2.8	.83	14.0	60
Pedialyte	17.7	15.4	4.0	4.0	24
*Lipite are par ouppo/MI					

*Units are per ounce/ML

<u>Water</u>

Water is an essential nutrient needed by every body cell. Water controls body temperature, serves as building material and solvent, and transports nutrients. Thirst is a signal that the body needs fluids. Daily losses must be replaced.

Any liquid containing water (soda, milk, juice, etc.) helps to meet your daily requirement. You can also get water from the food you eat. (e.g., tomatoes have a 94 percent water content). Drinking coffee or tea will interfere with the ability to stay hydrated because they both cause the kidneys to increase urine and salt output. Be sure when drinking coffee or tea to increase your water consumption to counter balance the higher output.

Encourage fluid intake of eight to ten (8 oz.) glasses of liquids each day. Drinking more fluids is helpful in flushing out the kidneys, eliminating impurities in the blood, and helping you to maintain the proper electrolyte balance.

OSTOMATES FOOD REFERENCE CHART

For individuals who have had ostomy surgery, it is important to know the effects of various foods on ileal output. The effects may vary with the remaining portion of functioning bowel.

Listed below are some general guidelines of the effects of foods after ostomy surgery. Use trial and error to determine your individual tolerance. Do not be afraid to try foods that you like, just try small amounts.

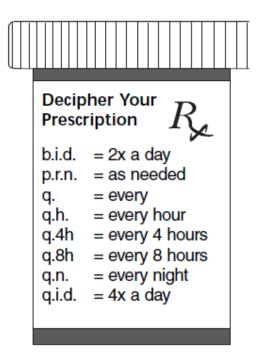
Gas Producing	Odor Producing	Increased Stools	Stoma Obstructive
Alcoholic bev. Beans Soy Cabbage Carbonated bev. Cauliflower Cucumbers Dairy products Chewing gum Milk Nuts Onions Radishes	Asparagus Baked Beans Broccoli Cabbage Cod liver oil Eggs Fish Garlic Onions Peanut butter Some vitamins Strong cheese	Alcoholic bev. Whole grains Bran cereals Cooked cabbage Fresh fruits Greens, leafy Milk Prunes Raisins Raw vegetables Spices	Apple peels Cabbage, raw Celery Chinese vegetables Corn, whole kernel Coconuts Dried fruit Mushrooms Nuts Oranges Pineapple Popcorn Seeds
Color Changes Asparagus Beets Food colors Iron pills Licorice Red Jello [®] Strawberries Tomato sauces	Odor Control Buttermilk Cranberry juice Orange juice Parsley Tomato juice Yogurt	Constipation Relief Coffee, warm/hot Cooked fruits Cooked vegetables Fresh fruits Fruit juices Water Any warm or hot beverage	Diarrhea Control Applesauce Bananas Boiled rice Peanut butter Pectin supplement (fiber) Tapioca Toast

MEDICATIONS

Ileostomy Absorption Concerns

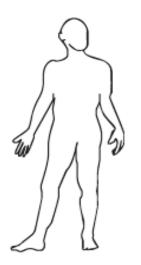
Due to the absence of the colon and often altered transit time through the small intestine, the type of medication taken must be carefully considered when 12prescribing for the person with an ileostomy.

Medications in the form of coated tablets or time release capsules may not be absorbed and no benefit received. A large number of medications are prepared in this way. Before the prescription is completed by the physician, the patient with an ileostomy should inform him of this difficulty. If the medication required is available only in this form and not destroyed by the stomach juices, then the tablet may be crushed between two spoons and taken with water. This often results in an evil-tasting mixture but absorption is ensured.



The best type of medication for the person with an ileostomy is either in the form of uncoated tablets or in liquid form. Although this is not the most palatable mode of treatment, these dosage forms ensure that the medication prescribed is being absorbed. A pharmacist can assist in choosing the form of a medication that will be best absorbed.

After ileostomy surgery, never take laxatives. For a person who has an ileostomy, taking laxatives can cause a severe fluid and electrolyte imbalance. Transit time varies with individuals. If food passes through undigested, be aware that this may be a sign that the nutrients are not being absorbed properly. Prolonged incidences of decreased absorption may lead to various sub-clinical or clinical nutritional deficiencies.



What's a body made of? Sugar and spice and everything nice.

An average 140 pound person's body weight consist of: 84 pounds water (60%) 28 pounds fat (20%) 29 pounds of a combination of (20%) protein (up to 25 pounds) minerals (up to 7 pounds) carbohydrates (up to 1.4 pounds) vitamins (trace)

MEDICATION AND THE OSTOMATE CHART

The following information was developed to focus on a person with an ostomy. Absorption may vary with individuals and type of medication. Certain drug problems may arise depending on the type of ostomy you have and the medications you are taking. Make sure all your healthcare providers know the type of ostomy you have and the location of the stoma. This information will help your pharmacist and other healthcare providers monitor your situation.

Drug Group	Colostomy	lleostomy	Urostomy
Antacids	Products containing aluminum may cause constipation Amphogel®, Basalgel Maalox®, Fast-acting Mylantra	Products containing magnesium may cause diarrhea (e.g. (e.g., Maalox, fast-acting Mylanta® Gelcaps Mag-Ox 400, Uro-Mag).	Products containing calcium may cause calcium stones Children's Mylanta®, Mylanta Gelcaps).
Antibiotics	Caution–May destroy normal flora.(may cause diarrhea).	May lead to diarrhea and risk of dehydration (e.g ampicilin, cephalosporins, sulfonamides, etc).	Usually no problem.
Birth Control	Usually no problem.	Birth control pills may not be fully absorbed. There may be a possible need to use other forms of birth control.	Usually no problem.
Corticosterois. (Cortisone)	Sodium retention Possible fungal infection under face- plate due to suppression of immune system.	Sodium retention Possible fungal infection under face- plate due to suppression of immune system.	Sodium retention Possible fungal infection under face- plate due to suppression of immune system.
Diuretics	Usually no problem.	Cautionmay cause electrolyte imbalance.	Will increase urine flow– May cause electrolyte imbalance.
NSAIDS Nonsteroidal inflammatory agents. (e.g., Motrin®, Aleve®, etc.)	May cause bleeding from stomach or duodenum-gastric distress. Do not take on an empty stomach	May cause bleeding from stomach or duodenum- gastric distress. Do not take on an empty stomach	May cause bleeding from stomach or duodenum-gastric distress. Do not take on an empty stomach
Sulfa Drugs	Usually no problem.	Usually no problem.	Caution–use lots of water.
Vitamins	Liquid form is best. Tablet/Capsule okay. B complex may cause odor Not absorbed well by oral route.	Liquid form is best. B complex may B complex may cause odor Vitamin B-12 is best by injection or nasal B-12 spray.	Tablet/Capsule okay. B complex may B complex may cause odor

Source: Melvin F. Baron, PharmD, MPA, 2002

FREQUENTLY ASKED QUESTIONS

Question: How soon after ostomy surgery can I return to a normal diet?

Physicians and ostomy nurses suggest that you begin slowly, depending upon your recovery and/or other medical complications. Add back one new food at a time. If you experience any problems, discontinue for a few weeks and try again.

Question: In the past, certain foods caused me some trouble with digestion. How will they affect me since my ostomy surgery?

Check them out. You may find that some of those same foods will continue to be troublesome and others may not.

Question: Will my ileostomy continue to produce output even if I do not eat?

Yes, the small intestine will continue to produce gas and digestive juices. An empty digestive tract seems to produce excessive gas. Eat small meals to keep something in the gut. Peristalsis happens!

Question: After ostomy surgery, I have gained excess weight. What happened? What types of food should I eat?

The relaxation of dietary restrictions, freedom from debilitating illness and malabsorption promotes a rapid gain in weight. Follow the same weight reduction diet as recommended by nutritionists and dietitians. Eating smaller quantities of a well balanced diet and increasing water/fluid intake will assist with weight reduction.

Question: What is meant by "low-residue" diet?

Low-residue refers to a dietary regime which eliminates bulk-forming, hard-to-digest or high-fiber foods.

Question: Will spicy foods cause any damage to my stoma?

If you can tolerate spicy foods through your digestive system, the output through your stoma should not cause any harm. The stoma is formed from the lining of the bowel and it is tough and can tolerate those spicy foods.

Question: What effects will oral odor control medications have on my ostomy?

Some individuals who have a colostomy report that they experienced some constipation from bismuth products found in oral odor control medications. Individuals who have an ileostomy have more benefits and fewer side effects from oral preparations (chlorophyll tablets, bismuth subgallate and bismuth subcarbonate). Most foods do not effect an individual with a urostomy. A strong urine odor may be an indication of dehydration and the need for increased fluid intake. Check with your doctor or ostomy nurse about any oral preparations and do not exceed the recommended dosage.

Question: Can sugar free foods containing mannitol, sorbitol, isomalt or xylitol have a bad effect on my gut?

Yes. The effect is probably the same for people with or without an ostomy. These are sugar alcohols used instead of or in addition to nutra-sweet and saccharin. The sugar alcohols can cause gas, bloating, abdominal pain and/or diarrhea.

FREQUENTLY ASKED QUESTIONS cont.

Question: Can the fat substitute Olestra® cause problems?

Maybe. In many people with gut diseases, it may cause severe abdominal cramping, gas, bloating and/or diarrhea.

Question: Should I be concerned about vitamin B-12 deficiency?

Vitamin B-12 is absorbed in the last section of the small bowel (terminal ileum). Ileostomy surgery necessitates the removal of some portion of the terminal ileum and some of the absorption abilities for vitamin B-12. Ask your ostomy nurse or physician to check out your B-12 level and prescribe some replacement therapies if needed. There are several therapies available including B-12 injection, B-12 nose spray, and some B-12 pills that absorbs under the tongue.

RESOURCES

Ostomy Canada Society

The United Ostomy Association of Canada Inc. is a volunteer-based organization dedicated to assisting all persons facing life with gastrointestinal or urinary diversions by providing emotional support, experienced and practical help, instructional and informational services through its membership, to the family unit, associated caregivers and the general public. Ostomy Canada has a comprehensive website, <u>http://www.ostomycanada.ca</u> that includes ostomy information, support group locations and discussion boards so people can connect, ask questions and share advice. Check out a local chapter The Ottawa Chapter staffs a help line @ 613 447 0361

Canadian Association for Enterostomal Therapy (ET) nurse professionals are experts in the care of patients with wound, ostomy and continence problems. Check out our list of ET at our support page <u>http://ostomyottawa.ca/Support.html</u>

The Diet and Nutrition Guide has been compiled from existing UOA materials:

Ostomy Dietary Guidelines, Anita L. Price, CETN, Lynda Allen Sanders, RN ET; 1995

Ostomy Quarterly magazine articles, Peggy Christ, RNET Ostomy Quarterly magazine article, Annie Wilde, MS, RD, CNSD Continent Diversion Network, Margie Reeder, RN Originally Compiled by Bobbie Brewer, ET ,Contributions, Reviewed and Editing by: Judith Ehlers-Crim, RD CEDC, Private Practice, Atlanta, GA. Reviewed by:

Lynda Allen Sanders, RNET Peggy Christ, RNET Helen DuBois, RNET